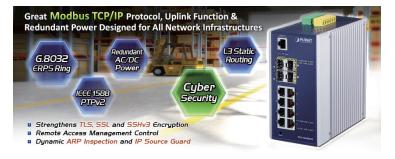


# IGS-12040MT

# Industrial 8-Port 10/100/1000T + 4-Port 100/1000X SFP Managed Switch



PLANET IGS-12040MT is a **fully-managed Gigabit fiber switch** usually designed for the industrial network. It features **8 10/100/1000BASE-T** copper ports, **4 100/1000BASE-X SFP** ports and redundant power system in an IP30 rugged but compact-sized case that can be installed in any difficult environment without space limitation. Within such favorable enclosure, it provides user-friendly yet advanced **IPv6/IPv4 management** interfaces, abundant **L2/L4 switching functions** and Layer 3 static routing capability. The IGS-12040MT can operate stably under the temperature range from **-40 to 75 degrees C** and allows either DIN-rail or wall mounting for efficient use of cabinet space. With **4 dual-speed SFP fiber slots**, it can be flexibly applied to extend the connection distance.



# Network with Cybersecurity Helps Minimize Security Risks

The IGS-12040MT comes with enhanced cybersecurity to fend off cyberthreats and cyberattacks. It supports SSHv2, TLS and SSL protocols to provide strong protection against advanced threats. Served as a key point to transmit data to customer's critical equipment in a business network, the cybersecurity feature of the IGS-12040MT protects the switch management and enhances the security of the mission-critical network without any extra deployment cost and effort.



# Physical Port

- 8-Port 10/100/1000BASE-T RJ45 copper
- 4 100/1000BASE-X mini-GBIC/SFP slots, SFP type auto detection
- · One RJ45 console interface for basic management and setup

#### Industrial Hardened Design

- Dual power input, redundant power with reverse polarity protection
  - DC 12 to 72 input or AC 24V input
  - Active-active redundant power failure protection
  - Backup of catastrophic power failure on one supply
  - Fault tolerance and resilience
- · DIN-rail and wall-mountable designs
- · IP30 aluminum case
- Supports 6000V DC Ethernet ESD protection
- · -40 to 75 degrees C operating temperature

#### Industrial Protocol

- · Modbus TCP for real-time monitoring in SCADA system
- IEEE 1588v2 PTP (Precision Time Protocol)

# **Digital Input / Digital Output**

- 2 Digital Input (DI)
- 2 Digital Output (DO)
- · Integrates sensors into auto alarm system
- · Transfers alarm to IP network via email and SNMP trap

### Layer 3 IP Routing Features

· Supports maximum 32 static routes and route summarization

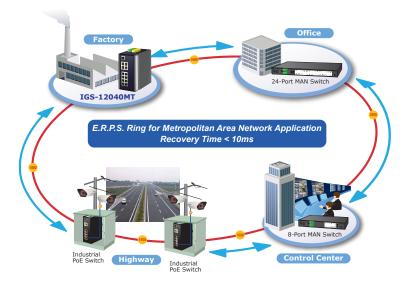
#### Layer 2 Features

- High performance of Store-and-Forward architecture and runt/CRC filtering eliminates erroneous packets to optimize the network bandwidth
- Storm Control support
  - Broadcast/Multicast/Unknown Unicast
- Supports VLAN
  - IEEE 802.1Q tagged VLAN
  - Up to 255 VLANs groups, out of 4095 VLAN IDs
  - Provider Bridging (VLAN Q-in-Q) support (IEEE 802.1ad)
  - Private VLAN Edge (PVE)
  - Protocol-based VLAN
  - MAC-based VLAN
  - Voice VLAN
  - GVRP (GARP VLAN Registration Protocol)



### Redundant Ring, Fast Recovery for Surveillance System

The IGS-12040MT supports redundant ring technology and features strong rapid self-recovery capability to prevent interruptions and external intrusions. It incorporates advanced **ITU-T G.8032 ERPS (Ethernet Ring Protection Switching)** technology, Spanning Tree Protocol (802.1s MSTP), and **redundant power** input system into customer's industrial automation network to enhance system reliability and uptime in harsh factory environments. In certain simple Ring network, the recovery time of data link can be as fast as 10ms.

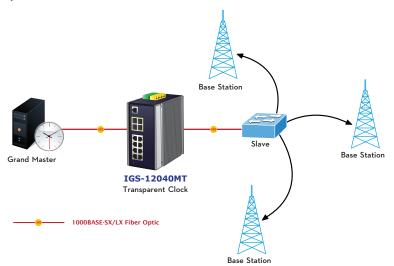


### Modbus TCP Provides Flexible Network Connectivity for Factory Automation

With the supported **Modbus TCP/IP** protocol, the IGS-12040MT can easily integrate with **SCADA** systems, **HMI** systems and other data acquisition systems in factory floors. It enables administrators to remotely monitor the industrial Ethernet switch's **operating information**, **port information**, **communication status**, and **DI** and **DO status**, thus easily achieving enhanced monitoring and maintenance of the entire factory.

#### 1588 Time Protocol for Industrial Computing Networks

The IGS-12040MT is ideal for telecom and Carrier Ethernet applications, supporting MEF service delivery and timing over packet solutions for IEEE 1588 and synchronous Ethernet.



#### · Supports Spanning Tree Protocol

- STP, IEEE 802.1D Spanning Tree Protocol
- RSTP, IEEE 802.1w Rapid Spanning Tree Protocol
- MSTP, IEEE 802.1s Multiple Spanning Tree Protocol by VLAN
- BPDU Guard
- Supports Link Aggregation
  - 802.3ad Link Aggregation Control Protocol (LACP)
  - Cisco ether-channel (static trunk)
  - Maximum 6 trunk groups, up to 8 ports per trunk group
- Up to 16Gbps bandwidth (duplex mode)
- Provides port mirror (many-to-1)
- Port Mirroring of the incoming or outgoing traffic on a particular port
- · Loop protection to avoid broadcast loops
- · Supports E.R.P.S. (Ethernet Ring Protection Switching)
- · IEEE 1588 and Synchronous Ethernet network timing
- Compatible with Cisco Uni-directional link detection (UDLD) that monitors a link between two switches and blocks the ports on both ends of the link if the link fails at any point between the two devices
- Link Layer Discovery Protocol (LLDP)

#### **Quality of Service**

- Ingress Shaper and Egress Rate Limit per port bandwidth control
- · 8 priority queues on all switch ports
- Traffic classification
  - IEEE 802.1p CoS
  - IP TOS/DSC /IP Precedence
  - IP TCP/UDP port number
  - Typical network application
- · Strict priority and Weighted Round Robin (WRR) CoS policies
- Supports QoS and In/Out bandwidth control on each port
- · Traffic-policing policies on the switch port
- DSCP remarking

#### Multicast

- Supports IPv4 IGMP Snooping v1, v2 and v3
- Supports IPv6 MLD Snooping v1 and v2
- · Querier mode support
- · IPv4 IGMP Snooping port filtering
- IPv6 MLD Snooping port filtering
- MVR (Multicast VLAN Registration)

#### Security

- Authentication
  - IEEE 802.1x Port-based / MAC-based network access authentication

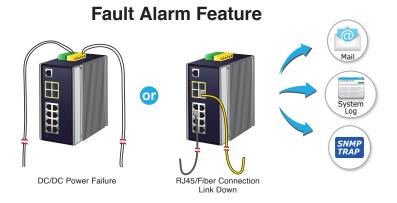


#### SMTP/SNMP Trap Event Alert

The IGS-12040MT provides event alert function to help to diagnose the abnormal device owing to whether or not there is a break of the network connection, or the rebooting response.

## Effective Alarm Alert for Better Protection

The IGS-12040MT supports a Fault Alarm feature which can alert the users when there is something wrong with the switches. With this ideal feature, the users would not have to waste time finding where the problem is. It will help to save time and human resource.



### Digital Input and Digital Output for External Alarm

The IGS-12040MT supports Digital Input and Digital Output on its upper panel. The external alarm enables users to use Digital Input to detect external device's status (such as door intrusion detector), and send event alarm to the administrators. The Digital Output could be used to alarm the administrators if the IGS-12040MT port is link-down, link-up or power-dead.



#### Digital Output



- Built-in RADIUS client to cooperate with the RADIUS servers
- TACACS+ login users access authentication
- RADIUS / TACACS+ users access authentication
- Access Control List
  - IP-based Access Control List (ACL)
- MAC-based Access Control List
- Source MAC / IP address binding
- · DHCP Snooping to filter un-trusted DHCP messages
- Dynamic ARP Inspection discards ARP packets with invalid MAC address to IP address binding
- IP Source Guard prevents IP spoofing attacks
- · Auto DoS rule to defend DoS attack
- IP address access management to prevent unauthorized intruder

## Management

- · IPv4 and IPv6 dual stack management
- · Switch Management Interfaces
  - Console / Telnet Command Line Interface
  - Web switch management
  - SNMP v1, v2c, and v3 switch management
  - SSH, TLS and SNMP v3 secure access
- SNMP Management
- Four RMON groups (history, statistics, alarms, and events)
- SNMP trap for interface Link Up and Link Down notification
- IPv6 IP address/NTP/DNS management
- Built-in Trivial File Transfer Protocol (TFTP) client
- · BOOTP and DHCP for IP address assignment
- System Maintenance
  - Firmware upload/download via HTTP/TFTP
  - Reset button for system reboot or reset to factory default
  - Dual Images
- DHCP Relay and DHCP Option 82
- DHCP Server
- User Privilege levels control
- Network Time Protocol (NTP)
- Network Diagnositc
  - ICMPv6/ICMPv4 Remote Ping
  - Cable diagnostic technology provides the mechanism to detect and report potential cabling issues
  - SFP-DDM (Digital Diagnostic Monitor)
- SMTP/Syslog remote alarm
- System Log
- PLANET UNI-NMS (Universal Network Management) and Smart Discovery Utility for deployment management



#### Layer 3 IPv4 and IPv6 Software VLAN Routing for Secure and Flexible Management

To help customers stay on top of their businesses, the IGS-12040MT not only provides high transmission performance and excellent Layer 2 technologies, but also IPv4/IPv6 software VLAN routing feature which allows to cross over different VLANs and different IP addresses for the purpose of having a highly-secure, flexible management and simpler networking application.

### Robust Layer 2 Features

The IGS-12040MT can be programmed for advanced switch management functions such as dynamic port link aggregation, Q-in-Q VLAN, private VLAN, Rapid Spanning Tree Protocol, Layer 2 to Layer 4 QoS, bandwidth control and IGMP snooping. The IGS-12040MT provides 802.1Q tagged VLAN, and the VLAN groups allowed will be maximally up to 255. Via aggregation of supporting ports, the IGS-12040MT allows the operation of a high-speed trunk combining multiple ports. It enables a maximum of up to 6 trunk groups with 8 ports per trunk group, and supports fail-over as well.



#### Efficient Management

For efficient management, the IGS-12040MT is equipped with console, Web and SNMP management interfaces.

■ With the built-in **Web-based** management interface, the IGS-12040MT offers an easy-to-use, platform-independent management and configuration facility.

For text-based management, it can be accessed via Telnet and the console port.

• For standard-based monitor and management software, it offers SNMPv3 connection which encrypts the packet content at each session for secure remote management.

#### Powerful Security from Layer 2 to Layer 4

The IGS-12040MT offers comprehensive Layer 2 to Layer 4 Access Control List (ACL) for enforcing security to the edge. It can be used to restrict network access by denying packets based on source and destination IP address, TCP/UDP ports or defined typical network applications. Its protection mechanism also comprises 802.1X Port-based and MAC-based user and device authentication. With the private VLAN function, communication between edge ports can be prevented to ensure user privacy.

#### Advanced IP Network Protection

The IGS-12040MT also provides **DHCP Snooping**, **IP Source Guard** and **Dynamic ARP Inspection** functions to prevent IP snooping from attack and discard ARP packets with invalid MAC address. The network administrators can now construct highly-secure corporate networks with considerably less time and effort than before.

#### Flexibility and Extension Solution

The additional four mini-GBIC slots built in the IGS-12040MT support dual speed, **100BASE-FX** and **1000BASE-SX/LX** SFP (Small Form-factor Pluggable) fiber-optic modules, meaning the administrator now can flexibly choose the suitable SFP transceiver according to not only the transmission distance but also the transmission speed required. The distance can be extended from 550 meters to 2 kilometers (multi-mode fiber) and up to above 10/20/40/60/80/120 kilometers (single-mode fiber or WDM fiber). They are well suited for applications within the enterprise data centers and distributions.

#### Intelligent SFP Diagnosis Mechanism

The IGS-12040MT supports SFP-**DDM** (Digital Diagnostic Monitor) function that greatly helps network administrator to easily monitor real-time parameters of the SFP, such as optical output power, optical input power, temperature, laser bias current, and transceiver supply voltage.



# Digital Diagnostic Monitor (DDM)



# Environmentally Hardened Design

With IP30 aluminum industrial case protection, the IGS-12040MT provides a high level of immunity against electromagnetic interference and heavy electrical surges which are usually found on plant floors or in curb side traffic control cabinets. It also possesses an integrated power supply source with wide range of voltages (12 to 72V DC or 24V AC) for worldwide high availability applications requiring dual or backup power inputs. Being able to operate under the temperature range from -40 to 75 degrees C, the IGS-12040MT can be placed in almost any difficult environment.

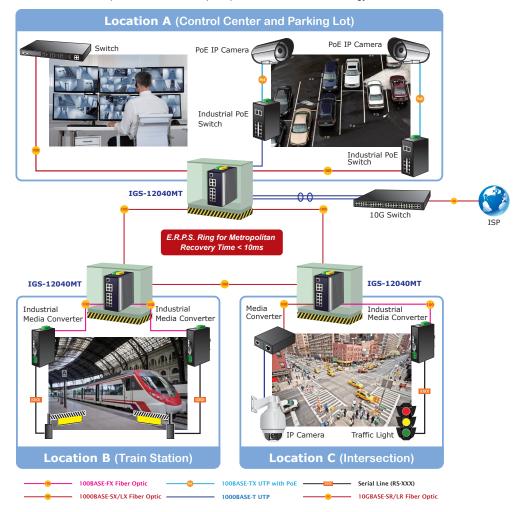




# Applications

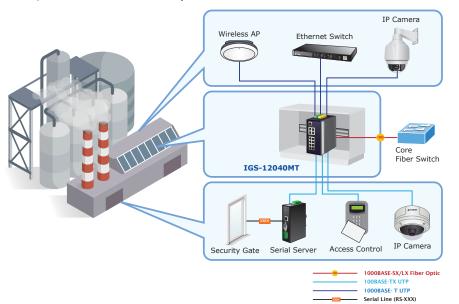
# FTTx / MAN Edge Switch

To improve the technology of Optical Fiber Ethernet with highly-flexible, highly-extendable and easy-to-install features, the IGS-12040MT offers up to 1Gbps data exchange speed via Optical Fiber interface and the transmission distance can be extended to 120km. The IGS-12040MT is the ideal solution for service providers such as ISPs and telecoms to build Metropolitan Area Network (MAN) based on the fiber technology.



# Security Building Automation Switch

The IGS-12040MT offers comprehensive Layer 2 to Layer 4 Access Control List (ACL) for enforcing security to the edge. It can be used to restrict network access by denying packets based on source and destination IP address, TCP/UDP ports or defined typical network applications. The network administrators can now construct highly-secured corporate networks with considerably less time and effort than before.





# Specifications

· · ·								
Model Name	IGS-12040MT							
Hardware Specifications								
Copper Ports	8 10/100/1000BASE-T RJ45 Auto-MDI/MDI-X	ports						
SFP Slots	4 1000BASE-SX/LX/BX SFP interfaces (Port-	9 to Port-12	?)					
SFF SIDIS	Compatible with 100BASE-FX SFP	Compatible with 100BASE-FX SFP						
Console	1 x RJ45 serial port (115200, 8, N, 1)							
Switch Architecture	Store-and-Forward							
Switch Fabric	24Gbps / non-blocking							
Throughput (packet per second)	17.85Mpps@64Bytes							
Address Table	8K entries, automatic source address learning	and ageing	9					
Shared Data Buffer	4Mbits							
	IEEE 802.3x pause frame for full duplex							
Flow Control	Back pressure for half duplex							
Jumbo Frame	9Kbytes							
SDRAM	512Mbytes							
Flash Memory	64Mbytes							
	< 5 sec: System reboot							
Reset Button	> 5 sec: Factory Default							
	Removable 6-pin terminal block for power input	ut						
	Pin 1/2 for Power 1; Pin 3/4 for fault alarm; Pin		wer 2					
Connector	Removable 6-pin terminal block for DI/DO inte							
	Pin 1/2 for DI 0 & DI 1; Pin 3/4 for DO 0 & DO		or GND					
Alarm	One relay output for power failure. Alarm Rela							
	2 Digital Input (DI): Level 0: -24V~2.1V (±0.1v	-						
Digital Input(DI)	Level 1: 2.1V~24V (±0.1V							
Digital input(DI)	Input Load to 24V DC, 10	-						
Digital Output (DO)	2 digital output: Open collector to 24VDC, 100							
Enclosure	IP30 aluminum case							
Installation	DIN- rail kit and wall-mount kit							
Dimensions (W x D x H)	76 x 107 x 152 mm							
Weight	1,010g							
Weight	DC 12V to 72V							
Power Requirements	AC 24V							
	6.5 watts / 22.18BTU (System on)							
Power Consumption								
ESD Protection	12 watts / 40.95BTU (Full loading) 6KV DC							
ESD Protection								
	System:		Per 10/100/1000T RJ45 Port:					
	Power 1 (Green)		1000 LNK/ACT (Green)					
LED Indicator	Power 2 (Green)		10/100 LNK/ACT (Orange)					
	Fault Alarm (Green)		Per SFP Interface:					
	Ring (Green)		1000 LNK/ACT (Green)					
	R.O. (Green)		100 LNK/ACT (Orange)					
Layer 2 Management Functions								
	Port disable/enable							
Port Configuration	Auto-negotiation 10/100/1000Mbps full and ha	ait duplex m	ode selection					
Ŭ	Flow Control disable / enable							
	Power saving mode control							
Port Status		atus, fFlow o	control status, a. Auto negotiation status and, trunk status.					
Port Mirroring	TX/RX/Both							
· · · · · · · · · · · · · · · · · · ·	Many to 1 monitor							
	802.1Q tag-based VLAN, up to 255 VLAN gro	ups						
	Q-in-Q tunneling							
	Private VLAN Edge (PVE)							
VLAN	MAC-based VLAN							
	Protocol-based VLAN							
	Voice VLAN							
	MVR (Multicast VLAN Registration)							
	Up to 255 VLAN groups, out of 4095 VLAN ID	Up to 255 VLAN groups, out of 4095 VLAN IDs						
	IEEE 802.3ad LACP / Static Trunk							
Link Aggregation	Support 6 groups of 8-port trunk support							
	11 October of Friday and Address							

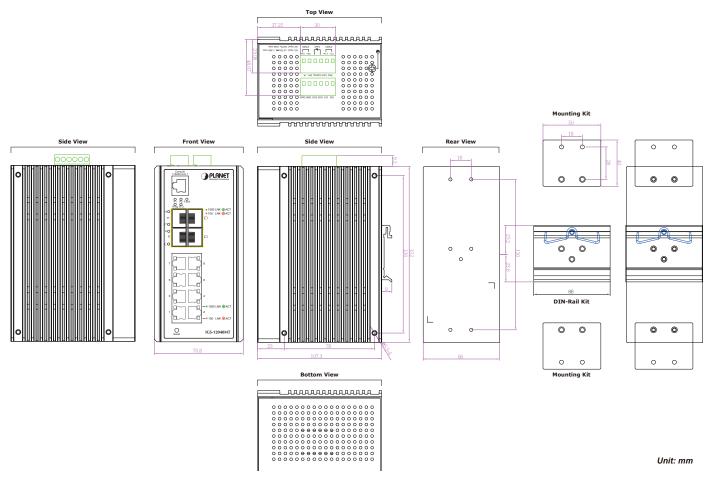


Spanning Tree Protocol	IEEE 802.1D Spanning Tree Protocol IEEE 802.1w Rapid Spanning Tree Protocol IEEE 802.1s Multiple Spanning Tree Protocol
IGMP Snooping	IPv4 IGMP (v1/v2/v3) Snooping IPv4 IGMP Querier mode support Up to 255 multicast Groups
MLD Snooping	IPv6 MLD (v1/v2) Snooping IPv6 MLD Querier mode support Up to 255 multicast Groups
Access Control List	IP-based ACL/MAC-based ACL ACL based on: - MAC Address - IP Address - Ethertype - Protocol Type - VLAN ID - DSCP - 802.1p Priority Up to 256 entries
Bandwidth Control	Per port bandwidth control Ingress: 500 Mbps ~1000Mbps Egress: 500 Mbps ~1000Mbps
QoS	Traffic classification based, strict priority and WRR 8-level priority for switching - Port Number - 802.1p priority - 802.1Q VLAN tag - DSCP/TOS field in IP Packet
Synchronization	IEEE 1588v2 PTP(Precision Time Protocol) - Peer-to-peer transparent clock - End-to-end transparent clock
Layer 2 Management Functions	
IP Interfaces	Max. 8 VLAN interfaces
Routing Table	Max. 32 routing entries
Routing Table Routing Protocols	
	Max. 32 routing entries IPv4 software static routing
Routing Protocols Switch Management Basic Management Interfaces	Max. 32 routing entries IPv4 software static routing IPv6 software static routing Console; Telnet; Web browser; SNMP v1, v2c
Routing Protocols Switch Management	Max. 32 routing entries IPv4 software static routing IPv6 software static routing Console; Telnet; Web browser; SNMP v1, v2c SSHv2, TLS v1.2, SSL, SNMPv3
Routing Protocols Switch Management Basic Management Interfaces	Max. 32 routing entries IPv4 software static routing IPv6 software static routing Console; Telnet; Web browser; SNMP v1, v2c
Routing Protocols Switch Management Basic Management Interfaces Secure Management Interfaces	Max. 32 routing entries IPv4 software static routing IPv6 software static routing Console; Telnet; Web browser; SNMP v1, v2c SSHv2, TLS v1.2, SSL, SNMPv3 Firmware upgrade by HTTP protocol through Ethernet network Configuration upload/download through HTTP Remote Syslog System log LLDP protocol NTP
Routing Protocols Switch Management Basic Management Interfaces Secure Management Interfaces System Management	Max. 32 routing entries         IPv4 software static routing         IPv6 software static routing         Console; Telnet; Web browser; SNMP v1, v2c         SSHv2, TLS v1.2, SSL, SNMPv3         Firmware upgrade by HTTP protocol through Ethernet network         Configuration upload/download through HTTP         Remote Syslog         System log         LLDP protocol         NTP         PLANET Smart Discovery Utility         RFC-1213 MIB-II         IF-MIB         RFC 1493 Bridge MIB         RFC 1493 Bridge MIB         RFC 2863 Interface MIB         RFC 2863 Interface MIB         RFC 2819 RMON MIB (Group 1, 2, 3 and 9)         RFC 2233 IGMP-STD-MIB         RFC 233 IGMP-STD-MIB         RFC 23411 SNMP-Frameworks-MIB         IEEE 802.1X PAE         LLDP



	IEC 60068-2-32 (free fall)					
Stability Testing	IEC 60068-2-27 (shock)					
	IEC 60068-2-6 (vibration)					
	IEEE 802.3 10BASE-T	IEEE 802.1ag Connectivity Fault Management(CFM)				
	IEEE 802.3u 100BASE-TX/100BASE-FX	IEEE 1588 PTPv2				
	IEEE 802.3z Gigabit SX/LX	RFC 768 UDP				
	IEEE 802.3ab Gigabit 1000T	RFC 793 TFTP				
	IEEE 802.3x flow control and back pressure	RFC 791 IP				
	IEEE 802.3ad port trunk with LACP	RFC 792 ICMP				
	IEEE 802.1D Spanning Tree Protocol	RFC 2068 HTTP				
Standards Compliance	IEEE 802.1w Rapid Spanning Tree Protocol	RFC 1112 IGMP v1				
	IEEE 802.1s Multiple Spanning Tree Protocol	RFC 2236 IGMP v2				
	IEEE 802.1p Class of Service	RFC 3376 IGMP version 3				
	IEEE 802.1Q VLAN tagging	RFC 2710 MLD version 1				
	IEEE 802.1ad Q-in-Q VLAN stacking	FRC 3810 MLD version 2				
	IEEE 802.1X Port Authentication Network Control	ITU-T G.8032 ERPS Ring				
	IEEE 802.1ab LLDP	ITU-T Y.1731 Performance Monitoring				
	IEEE 802.3ah OAM					
Environment						
On enotion	Temperature: -40 ~ 75 degrees C					
Operating	Relative Humidity: 5 ~ 95% (non-condensing)					
	Temperature: -40 ~ 85 degrees C					
Storage	Relative Humidity: 5 ~ 95% (non-condensing)					

Dimensions





# **Ordering Information**

IGS-12040MT

Industrial 8-Port 10/100/1000T + 4-Port 100/1000X SFP Managed Switch

# **Related Products**

IGS-10020MT	Industrial L2+ 8-Port 10/100/1000T + 2-Port 100/1000X SFP Managed Ethernet Switch
IGS-20040MT	Industrial L2+ 16-Port 10/100/1000T + 4-Port 100/1000X SFP Managed Ethernet Switch
IGS-5225-8P4S	Industrial L2+ 8-Port 10/100/1000T 802.3at PoE + 4-Port 100/1000X SFP Managed Ethernet Switch
IGS-5225-8T2S2X	Industrial L3 8-Port 10/100/1000T + 2-Port 100/1000X SFP + 2-Port 10G SFP+ Managed Ethernet Switch
IGS-6325-8T8S	Industrial L3 8-Port 10/100/1000T + 8-Port 100/1000X SFP Managed Ethernet Switch
IGS-6325-8T8S4X	Industrial L3 8-Port 10/100/1000T + 8-Port 100/1000X SFP + 4-Port 10G SFP+ Managed Ethernet Switch
IGS-6325-16T4S	Industrial L3 16-Port 10/100/1000T + 4-Port 100/1000X SFP Managed Ethernet Switch

# Available 1000Mbps Modules

# Gigabit Ethernet Transceiver (1000BASE-X SFP)

Model	DDM	Speed (Mbps)	Connector Interface	Fiber Mode	Distance	Wavelength (nm)	Operating Temp.
MGB-GT		1000	Copper		100m		0 ~ 60 degrees C
MGB-SX(V2)	YES	1000	LC	Multi Mode	550m	850nm	0 ~ 60 degrees C
MGB-SX2(V2)	YES	1000	LC	Multi Mode	2km	1310nm	0 ~ 60 degrees C
MGB-LX(V2)	YES	1000	LC	Single Mode	20km	1310nm	0 ~ 60 degrees C
MGB-L40	YES	1000	LC	Single Mode	40km	1310nm	0 ~ 60 degrees C
MGB-L80	YES	1000	LC	Single Mode	80km	1550nm	0 ~ 60 degrees C
MGB-L120(V2)	YES	1000	LC	Single Mode	120km	1550nm	0 ~ 60 degrees C

# Gigabit Ethernet Transceiver (1000BASE-BX, Single Fiber Bi-directional SFP)

Model	DDM	Speed (Mbps)	Connector Interface	Fiber Mode	Distance	Wavelength (TX)	Wavelength (RX)	Operating Temp.
MGB-LA10(V2)	YES	1000	WDM(LC)	Single Mode	10km	1310nm	1550nm	0 ~ 60 degrees C
MGB-LB10(V2)	TES	1000	WDM(LC)	Single Mode	10km	1550nm	1310nm	0 ~ 60 degrees C
MGB-LA20(V2)	YES	1000	WDM(LC)	Single Mode	20km	1310nm	1550nm	0 ~ 60 degrees C
MGB-LB20(V2)	TES	1000	WDM(LC)	Single Mode	20km	1550nm	1310nm	0 ~ 60 degrees C
MGB-LA40(V2)	YES	1000	WDM(LC)	Single Mode	40km	1310nm	1550nm	0 ~ 60 degrees C
MGB-LB40(V2)	TES	1000	WDM(LC)	Single Mode	40km	1550nm	1310nm	0 ~ 60 degrees C
MGB-LA80	YES	1000	WDM(LC)	Single Mode	80km	1490nm	1550nm	0 ~ 60 degrees C
MGB-LB80	TES	1000	WDM(LC)	Single Mode	80km	1550nm	1490nm	0 ~ 60 degrees C

# Available 100Mbps Modules

# Fast Ethernet Transceiver (100BASE-X SFP)

Model	Speed (Mbps)	Connector Interface	Fiber Mode	Distance	Wavelength (nm)	Operating Temp.
MFB-FX	100	LC	Multi Mode	2km	1310nm	0 ~ 60 degrees C
MFB-F20	100	LC	Single Mode	20km	1310nm	0 ~ 60 degrees C
MFB-F40	100	LC	Single Mode	40km	1310nm	0 ~ 60 degrees C
MFB-F60	100	LC	Single Mode	60km	1310nm	0 ~ 60 degrees C
MFB-F120	100	LC	Single Mode	120km	1310nm	0 ~ 60 degrees C

#### Fast Ethernet Transceiver (100BASE-BX, Single Fiber Bi-directional SFP)

Model	Speed (Mbps)	Connector Interface	Fiber Mode	Distance	Wavelength (TX)	Wavelength (RX)	Operating Temp.
MFB-FA20	100	WDM(LC)	Single Mode	20km	1310nm	1550nm	0 ~ 60 degrees C
MFB-FB20	100	WDM(LC)	Single Mode	20km	1550nm	1310nm	0 ~ 60 degrees C

# **PLANET Technology Corporation**

FCCCE

# **IGS-12040MT**

PLANET reserves the right to change specifications without prior notice. All brand names and trademarks are property of their respective owners. Copyright © 2020 PLANET Technology Corp. All rights reserved.